

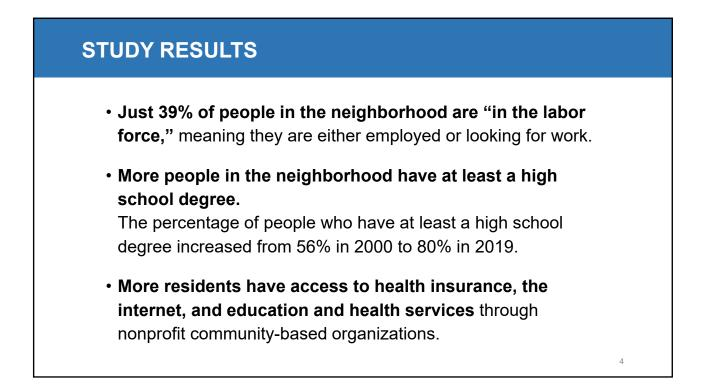
# **STUDY RESULTS**

- Education, employment, after-school, health care and related programs offered throughout the catchment area are very impressive and residents seem to know about them.
- More work needs to be done to achieve high quality performance across all programs in the years to come and to ensure everyone has access to them.

2

#### **STUDY RESULTS**

- Residents tend to rely on word-of-mouth and social media to connect to news and to one another.
- Nearly half of catchment residents are "housing costburdened," paying more than 30% of their income towards housing.
- About 40% of residents live below the poverty level (nearly twice the poverty rate citywide).
- Median household income in the catchment area is \$21,758 per year (less than half of the citywide figure).



## **RESIDENT SURVEY**

- Approximately 160 of the 240 residents (70%) who completed surveys indicated an interest in learning more about or participating in this needs and assets assessment project.
- **Project HOME can draw from this group** to inform its work going forward, and to participate in upcoming focus group and community forum discussions.

# **STAKEHOLDER INTERVIEWS**

Pre-K / Early Childhood Education

- 3 of the 5 Pennsylvania Keystone 4-STAR rated childcare centers in the catchment area shared information about their capacity.
- One of those indicated an interest in discussions with Project HOME about working with them on such a program.

5

6

# **RESIDENT SURVEY RESULTS**

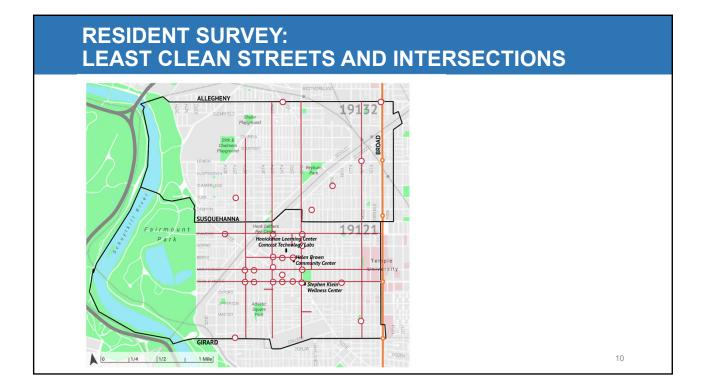
How residents hear about what is going on in the community.		
Neighbor/Friend	35%	
Community Center	13%	
Newsletter/Newspaper	13%	

Anxiety, stress, depression, or grief	49%
Health (yours or someone you care fo	or) <b>43%</b>
Paying rent, mortgage, utilities	37%
Have any of the following been long-term issues fo family before COVID-19?	
Have any of the following been long-term issues fo family before COVID-19?	r you or your <b>58%</b>
Have any of the following been long-term issues fo	58%

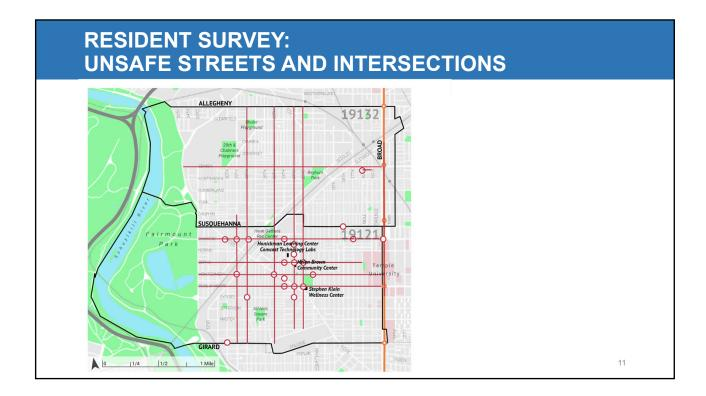
#### **RESIDENT SURVEY RESULTS** Are you or another member of your Is there a child in your household of the age household aware of Project HOME's Youth for Pre-Kindergarten programs? After School and College Access Programs? 7% Yes 29% Yes Is there a teenager in your household of Is there a child in your household of the age the age for 9th to 12th grade? for Kindergarten to 8th Grade? 14% 25% Yes Yes Do you have access to a computer in your Do you have access to the Internet at home? home? 91% 73% Yes Yes 8

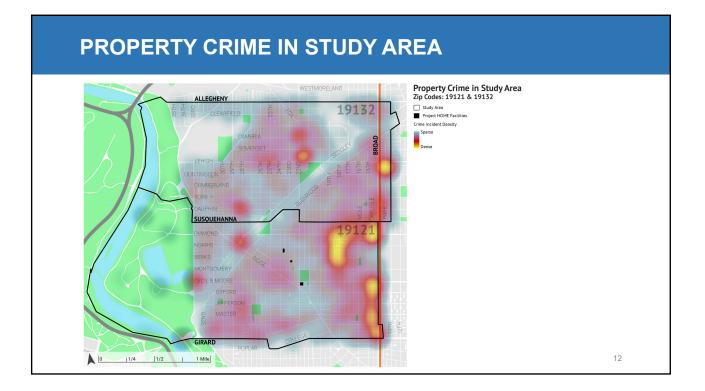
# **RESIDENT SURVEY RESULTS**

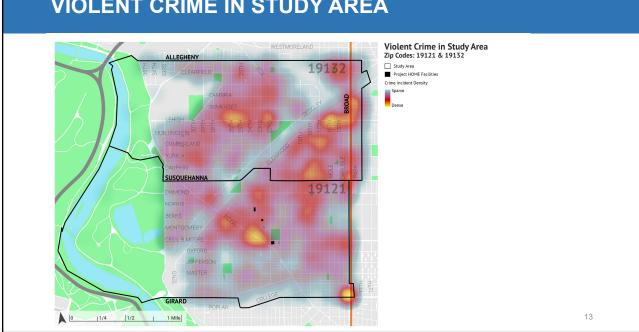
Are you or any adult member of your household currently employed?	You said that you are interested in looking for a new jo you be interested in classes and certifications in any o employment areas :	
No, and you are NOT looking for a job <b>42%</b>	Front desk reception	23%
Yes <b>27%</b>		16%
No, and you are looking for a job <b>17%</b>	Certified peer specialist (Behavioral health)	
Yes, but looking for a new job <b>13%</b>	Food service	16%
	Digital literacy/Computer Technology	15%
Are you aware of Project HOME's adult training programs/job	Social services	14%
fairs? Yes <b>61%</b>	Healthcare	13%
Yes 61%	Other option	3%
Would you or any member of your household be interested in getting help with finding jobs to apply for?		
Yes <b>41%</b>		
	Would you or any member of your household be intere getting help with keeping the job that you or they alrea	
Would you or any member of your household be interested in getting help with applying for jobs once open positions are identified?	Yes	20%
Yes <b>43%</b>		

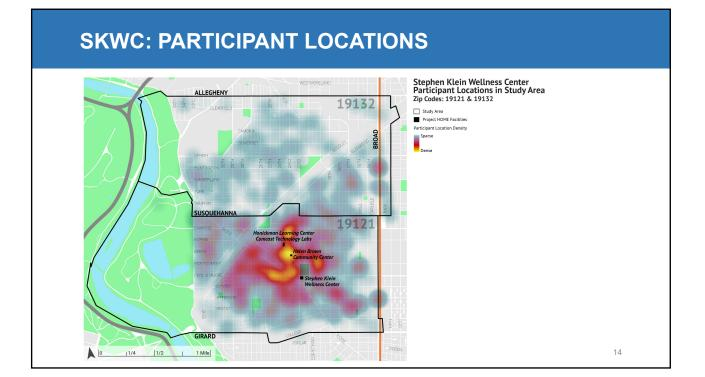


9

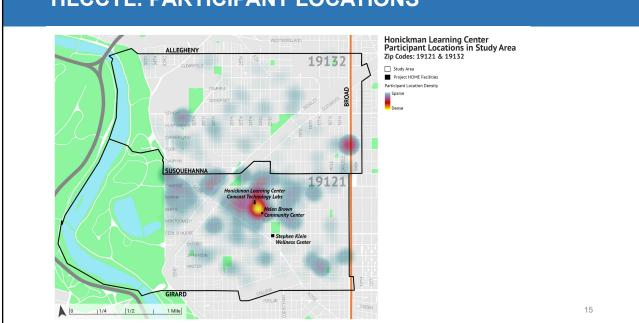


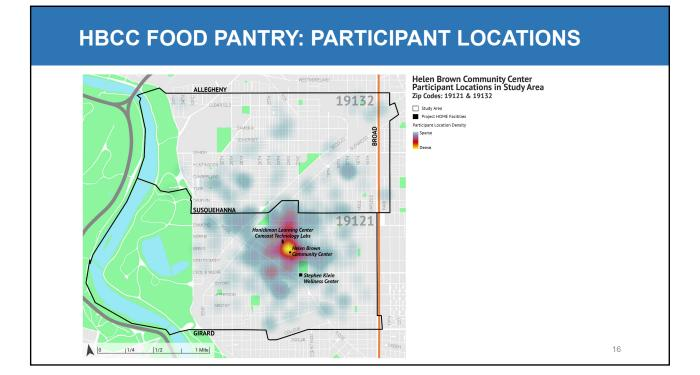






# **VIOLENT CRIME IN STUDY AREA**





### **HLCCTL: PARTICIPANT LOCATIONS**